Why Are Half of Latin Americans Not Online? A Four-Country Study of Reasons for Internet Nonadoption

HERNAN GALPERIN University of Southern California, USA

This article seeks to advance our understanding of the adoption barriers faced by the 250 million people age 15 and older in Latin America who are not regular Internet users. The data are sourced from large-scale household surveys in four countries: Colombia, Ecuador, Mexico, and Peru. The empirical strategy is based on modeling the probability that nonadopters cite different reasons for nonsubscription and nonuse, conditional on demographic characteristics. In contrast to developed countries, the findings indicate that high costs and limited service availability continue to be key barriers to residential subscription and, to a lesser extent, individual use. However, the findings also suggest that human capital barriers related to lack of ICT skills and content relevance are important determinants of digital exclusion for specific groups, such as older adults and indigenous language speakers. In broader terms, the article corroborates the need to study barriers to Internet adoption in different country contexts and, perhaps more importantly, across socioeconomic groups.

Keywords: digital inequality, Latin America, Internet nonusers, household survey

Understanding the factors that affect Internet adoption and engagement has been an important research area for the past two decades. Early studies (J. Katz & Aspden, 1997; National Telecommunications and Information Administration, 1999; Norris, 2001) found strong links between socioeconomic and digital exclusion, driven primarily by disparities in access opportunities and income. As Internet services were progressively deployed more widely, and the combination of technology maturation and competition brought down access prices, researchers began to focus on other factors, such as individual skills, motivations and psychological attributes (Hargittai & Hsieh, 2013; Helsper & Reisdorf, 2013; Robinson, 2009; van Dijk, 2005). Further, with adoption approaching near universalization in many developed countries, research began to shift from disparities in basic access (the so-called first-level digital divide) to differences in use and levels of engagement (the so-called second-level digital divide).

In Latin America, where only about half of the adult population uses the Internet on a regular basis (International Telecommunications Union, 2015), questions related to basic access opportunities and adoption remain critical, and the literature that explores the determinants of residential access and

Hernan Galperin: hernan.galperin@usc.edu

Date submitted: 2016-08-31

Copyright © 2017 (Hernan Galperin). Licensed under the Creative Commons Attribution Non-commercial No Derivatives (by-nc-nd). Available at http://ijoc.org.

¹ For a more detailed discussion, see van Dijk (2013).

Internet use in the region is quite extensive (e.g., Galperin & Ruzzier, 2013; Gray, Gainous, & Wagner, 2016; Grazzi & Vergara, 2014). However, only a handful of studies have examined the interplay between socioeconomic factors and the reasons for nonadoption, among them Correa (2014) and Barrantes and Cozzubo (2016). Further, some of these studies are based on small samples or qualitative fieldwork with specific socioeconomic subgroups, from which results cannot be extrapolated to the general population.

This study provides a unique empirical analysis of the unconnected population in four Latin American countries: Colombia, Ecuador, Mexico, and Peru. The four countries were chosen based on their similar demographic characteristics as well as the availability of comparable data. All of them are uppermiddle income economies (per the World Bank's classification) that face numerous challenges to extend the deployment and adoption of Internet services, including persistent poverty, a rugged topography, vast development inequality across regions, and the marginalization of a large indigenous population, among several other challenges.

The study makes three unique contributions to the extant digital divide scholarship. First, the data are sourced from government-administered, nationally representative household surveys. High data quality and large samples allow for analyzing how demographic characteristics affect the reasons for nonadoption. This is unfeasible in studies with small samples of nonadopters. Second, the study demonstrates that the drivers of digital exclusion vary considerably across socioeconomic groups and offers quantitative estimates about the isolated effect of demographic variables on the various drivers, including high costs, lack of skills, and relevance. Third, the research context differs from most of the extant literature, which is based on fieldwork carried out in developed countries, thus providing comparative insights that shed light onto the dynamics of digital exclusion in developing contexts.

Overall, the findings validate the suggestion that digital exclusion is a multifaceted problem that requires a variety of coordinated policy responses (Warschauer, 2003; Wyatt, 2008). For some groups, the results suggest that supply-side initiatives are required to lower first-level access barriers related to service availability and high costs. For others, demand-side initiatives seem to be more appropriate to promote awareness, ICT skills, and content usability. In sum, a one-size-fits-all approach is unlikely to meet the diverse challenges involved in closing the digital divide in Latin America.

The article is organized as follows. The next section surveys the existing literature on the drivers of nonadoption, from which a series of research hypotheses are derived. This is followed by a discussion of the data and methods used, and an overview of the research context in the four countries studied. The main results are presented in the section that follows, along with a discussion of the findings and their policy implications. The article closes with a brief conclusion.

Prior Literature and Hypotheses

There is a vast literature that examines how different socioeconomic attributes affect the appropriation of new communication technologies. More specifically, many studies examine the role of different demographic characteristics in the decision to subscribe to residential Internet services (LaRose et al., 2012; Vicente & Lopez, 2006), to use the Internet regardless of location or access device (Büchi,

Just, & Latzer, 2016; Grazzi & Vergara, 2014), and the levels of engagement and types of use (Hargittai, 2010; Livingstone & Helsper, 2007; van Deursen & van Dijk, 2014). However, studies that directly address reasons of nonadoption are less common. This is partly explained by the fact that this type of analysis often requires primary survey data, which can be expensive and difficult to collect. By contrast, the determinants of adoption can be readily studied using existing industry subscription data in combination with basic demographic indicators.

Further, much of the extant literature regarding the reasons for nonadoption is in the context of developed countries with very high adoption rates. For example, Helsper and Reisdorf (2016) offer a comparative analysis of reasons for nonuse in the UK and Sweden. Based on a longitudinal design of about 2,000 respondents per year between 2009 and 2013, the study finds that lack of interest is cited by the large majority of nonusers (about two thirds), followed distantly by lack of skills (about 10%) and high costs (less than 5%). Their analysis reveals that the share of nonusers citing lack of interest has grown over the years, which validates the need to further examine attitudes and forms of online engagement to understand nonuse.

The same data set is used by Dutton and Blank (2013) to examine the reasons for nonuse in the UK. In this cross-sectional study with about 2,600 respondents, the authors find that nonusers represent about 18% of their sample. Within this population, lack of interest is the most cited reason for not being online (82%), followed distantly by skills (7%) and costs (5%). Reasons for nonuse are disaggregated by occupational status and type of employment, revealing no large differences except, unsurprisingly, a strong association between blue-collar occupations and affordability barriers to adoption.

Reisford and Groselj (2015) also use data from the Oxford Internet Surveys (OxIS), in the UK, in their study of motivational factors and Internet engagement. This study is particularly valuable in at least two respects. First, because the authors go beyond a dichotomous categorization of users and nonusers, proposing instead a four-category typology of engagement (nonusers, low users, regular users, and broad users). Second, because results show how attitudes toward the Internet are strong predictors of belonging to such categories, in some cases comparable in strength to traditional socioeconomic factors such as income and education.

A 2013 study by the Pew Research Center finds somewhat different results for the U.S. (Zickuhr, 2013), although nontrivial differences in the response categories makes precise comparisons difficult. The study finds that about a third of nonusers cite lack of relevance (which can be associated with lack of interest) as the main reason for nonuse, followed closely by usability reasons (which is strongly associated with lack of skills). Possibly the most interesting difference is that high costs are cited by about 20% of U.S. nonusers, significantly higher than in the UK and Sweden.

A related study by van Deursen and Helsper (2015) examines Internet nonuse among older adults in the Netherlands. Using a telephone survey of 4,414 adults, the authors identified 401 nonusers (about 9%), resulting in 221 completed surveys. In this study, the authors disaggregate the analysis of reasons for nonuse by demographic characteristics. The findings suggest that these reasons do not vary significantly in this subpopulation, although the small sample size may be preventing the detection of

more significant effects. The more interesting results suggest that male respondents are more likely to cite lack of interest as the main reason for nonuse, while education is positively correlated with citing lack of time. This is consistent with other studies suggesting that highly educated older adults are less engaged in online activities due to a higher time opportunity cost (Goldfarb & Prince, 2008).

In the Latin American context, several studies have examined the determinants of Internet adoption. However, as noted, very few have delved into reasons for nonadoption. For example, previous studies have found a strong link between household income and Internet adoption in Latin America (Gamboa & Gutierrez, 2008). This allows the first hypothesis to be formulated as follows:

H1: Income will be positively correlated with lack of interest and negatively correlated with high costs as the main drivers of residential nonsubscription and individual nonuse.

Another consistent finding is the strong (negative) correlation between age and Internet adoption. For example, using survey data from Argentina, Peru, and Guatemala, Barrantes and Cozzubo (2016) find that older adults are significantly less likely to be online, and that lack of digital skills and attitudinal factors represent the main barriers to adoption. The second hypothesis thus follows:

H2: Age will be negatively correlated with high costs and positively correlated with lack of skills and interest as the main drivers of residential nonsubscription as well as individual nonuse.

The findings related to gender gaps are less consistent, with some studies reporting more male Internet use (e.g., Gray et al., 2016) and others reporting no significant gender differences in adoption or use patterns (e.g., Hilbert, 2011; Wasserman & Richmond-Abbott, 2005). Despite nonconclusive findings in the literature, the following hypothesis is formulated for testing:

H3: Reasons for nonsubscription and individual nonuse will vary by gender, with men less likely to cite high costs and more likely to cite lack of interest.

Previous studies have also found a (positive) correlation between educational attainment and adoption, likely due to greater skills and ICT exposure among the more educated (Grazzi & Vergara, 2014). The fourth hypothesis thus follows:

H4: Educational attainment will be negatively correlated with lack of skills as the main driver of residential nonsubscription and individual nonuse.

The presence of children at home has been found to promote residential adoption as well as individual use. For example, a study by Correa (2014) employs a mixed-methods design that includes a survey of children-parent pairs (sample size = 242) in three schools in Santiago de Chile. The results indicate that children play a significant role in adults' ICT skills acquisition, validating the hypothesis of bottom-up transmission of skills from youths to adults within the household. This allows to formulate the following hypothesis:

H5: The presence of children in the household (younger than 18 years old) will be negatively correlated with lack of interest and positively correlated with high costs as the main driver of residential nonsubscription and individual nonuse.

Finally, language skills are another factor consistently found to predict Internet adoption. For example, V. Katz (2010) finds that recent Hispanic immigrants to the U.S. with limited English abilities rely on their children as proxy Internet users. Similar findings are reported in survey-based studies by Ono and Zavodny (2008) and Pearce and Rice (2014). Despite the lack of specific studies for Latin America, the extant literature suggests the following:

H6: Nonnative Spanish speakers will be more likely to cite lack of skills and interest, and less likely to cite high costs as the main drivers of residential nonsubscription as well as individual nonuse.

Data and Methods

The data used in this article is sourced from the household surveys administered by the National Statistical Offices (NSOs) in Colombia, Ecuador, Mexico, and Peru. These are nationally representative, large-scale surveys are administered face-to-face on an ongoing basis. Interviews are administered to heads of households or spouses, who in turn provide information on other household members. Originally designed to track basic socioeconomic indicators such as employment and poverty, these surveys have recently incorporated ICT modules, including questions about residential Internet access, Internet use, and, in some cases, the reasons for nonadoption.

It is important to note that these surveys are not uniform across countries. As shown in Table 1, there are variations in sample size as well as differences in the questionnaires administered, which are noted throughout the analysis. Therefore, each country is analyzed separately, and comparisons should be interpreted as indicative of common patterns rather than as precise estimations of differences between countries. Each NSO provides the individual and household sample weights that adjust for nonresponse rates. These weights are used to compute all the statistics in the analysis that follows.

There are two main outcome variables of interest. First, the main reason given by respondents for not subscribing to residential Internet access. Second, the main reason given by respondents for not using the Internet on a regular basis (regardless of subscription status or location of use). To identify nonsubscribers, the questionnaires use a simple question regarding whether the individual lives in a household that subscribes to an Internet access service (regardless of access technology). In turn, respondents who report not having used the Internet in the past 12 months (regardless of location or device) are considered nonusers.

Table 1. Survey Characteristics.

| Country | Survey | Sample size | Sampling strategy | Year |
|----------|------------------------------|-------------|------------------------------|------|
| | , | • | 1 3 37 | |
| Colombia | Encuesta Nacional de Calidad | 76,026 | Probabilistic stratified | 2015 |
| | de Vida (ENCV) | | sampling for urban and rural | |
| | | | conglomerates | |
| Ecuador | Encuesta Nacional de Empleo, | 112,821 | Probabilistic in two stages, | 2015 |
| | Desempleo y Subempleo | | with geographical | |
| | (ENEMDU) | | stratification | |
| Mexico | Modulo Tecnología de | 82,477 | Probabilistic stratified | 2014 |
| | Información en Hogares | | sampling for urban and rural | |
| | (MODUTIH) | | areas | |
| Peru | Encuesta Residencial de | 53,203 | Probabilistic sampling for | 2014 |
| | Servicios de | | conglomerates, stratified by | |
| | Telecomunicaciones | | region | |
| | (ERESTEL) | | | |
| | (EKESTEL) | | | |

Large sample size and high data quality come at the expense of limitations in the questionnaires. All surveys ask nonsubscribers about the reasons for not contracting home Internet services. More importantly, there is consistency in the response categories presented, which relate to (1) the high cost of the service, (2) lack of interest/relevance, (3) lack of Internet skills, and (4) limited service availability. However, only the Mexico and Peru surveys query nonusers about reasons for nonuse. Another limitation is that information regarding the primary language spoken at home is not available for Colombia and Mexico.

The analysis is based on the main reason for nonsubscription or nonuse cited by respondents, thus ignoring multiple responses. The empirical strategy follows Reisdorf and Groselj (2015) in the use of multinomial logistic regression to examine the effect of different socioeconomic factors on the probability of citing different barriers to adoption. More specifically, for each country, a multinomial logistic model estimates the probability that a nonsubscriber or nonuser cites a reason (with respect to a reference category), conditional on various demographic covariates.

Multinomial logistic regressions (MLR) are commonly used to model categorical outcome variables. As in standard logit analysis, multinomial models predict the odds of response in one category with respect to a base category. However, the key difference is that the comparisons are estimated simultaneously within the model, thus generalizing the logistic model to nonbinary outcomes. As Agresti (2002) shows, fitting separate binary logistic models to multiclass data is not only less efficient but results in larger standard errors.

Given the large sample sizes, significance levels (*p* values) are not enough to interpret results, since it is possible to identify statistically significant effects that are negligible in magnitude (Kline, 2004). Rather, the analysis emphasizes the effect size (in odds ratios) associated with the demographic covariates of interest on the reasons for nonsubscription and nonuse.

Research Context

About half of all Latin American adults continue to be disconnected from the opportunities associated with Internet adoption. Despite industry subscription data that suggest steady growth in the past decade, adoption data collected through household surveys suggests that the rate of growth has slowed down significantly in recent years (International Telecommunications Union, 2015). In the four countries covered in this study, only about a third of the population had a residential connection in 2014–15. For comparison, the average in the EU-28 countries in 2015 was 83%.²

Unsurprisingly, there are large differences in home broadband penetration by income levels (see Figure 1). For example in Colombia, residential adoption in the lowest income decile is only 11.4%, climbing steadily thereafter to reach 74.3% among the wealthiest 10%. Inequality is even greater in Ecuador, where residential adoption is almost 8 times higher in the top relative to the bottom income decile, and slightly lower in Mexico and Peru (about 5 times higher in the top relative to the bottom income decile).

Internet users in Latin America thus heavily rely on access in workplaces, schools, cybercafés, libraries, and other public spaces (Proenza, 2015). Relatively high urbanization rates (ranging from 64% in Ecuador to 79% in Mexico) and the proliferation of public access opportunities have enabled rapid growth in the number of Internet users in the region, despite limited residential adoption. In addition, mobile broadband offers a relatively cheap (though often limited) access alternative to the less affluent (e.g., Berglind, 2016).

Individual use rates are significantly higher than household connection rates, with a population average hovering around 50% in the four countries studied. Again, individual use varies widely across income deciles, but differences are smaller relative to those for residential access (see Figure 1). For example in Colombia, the share of Internet users in the bottom income decile is 33.1%, climbing to 80% in the top decile. This ratio between top and bottom earners (of about 2.4) is similar in Ecuador but somewhat higher in Mexico and particularly Peru, where Internet use ranges from 17% in the bottom to 66% in the top income decile (a ratio of about 3.8).

_

² Source: Eurostat. Retrieved from http://ec.europa.eu/eurostat/statistics-explained/index.php/Digital_economy_and_society_statistics_-_households_and_individuals

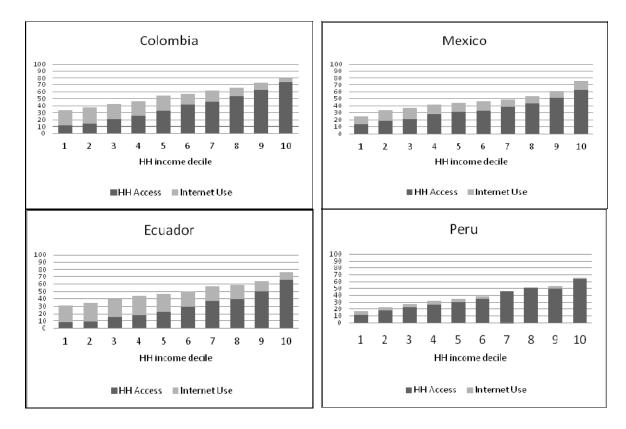
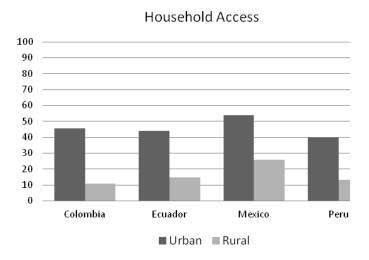


Figure 1. Residential access and Internet use by household (HH) income decile (%).

Sources: DANE, INEC, INEGI, OSIPTEL.

After income, the strongest predictor of residential adoption and individual use is location (urban vs. rural). The four countries present rugged topographies, high rural poverty, and major deficits in basic infrastructure and public service delivery in rural areas. As a result, both residential access and individual Internet use are significantly lower in rural than in urban areas. For example in Colombia, average residential adoption drops from 45.4% in cities to 11.7% in rural areas. Similarly, individual use is about half among rural dwellers (31% in rural vs. 58% in urban areas). As Figure 2 shows, Ecuador, Mexico and Peru present similar connectivity challenges outside the main urban centers.



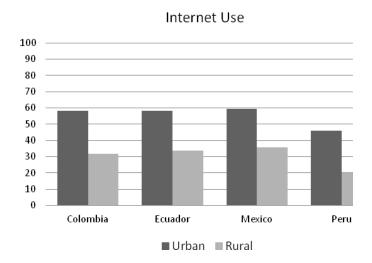


Figure 2. Residential access and Internet use by location (%).
Sources: DANE, INEC, INEGI, OSIPTEL.

Overall, the research context in the four countries is similar and representative of the average situation of other countries in Latin America. Only a third of the population has a home Internet connection, with large differences by income and location. Whereas residential connectivity levels among the wealthiest 10% are comparable to those in developed nations, only about 1 in 10 poor Latin Americans live in connected households. Digital inequalities are less dramatic when considering individual use, but overall adoption among adults remains at just about 50%. Understanding first-level digital divides thus remains an important research topic in the region.

The Drivers of Digital Exclusion: Key Results

Barriers to Residential Adoption

Table 2 presents descriptive statistics for the main barrier cited by respondents who do not subscribe to residential Internet service in the four countries analyzed. The results corroborate that, generally speaking, affordability remains the most relevant barrier to adoption of home Internet. The exception is Peru, where lack of interest is cited as the primary barrier. This is a somewhat surprising result, given that affordability levels in Peru are similar to those found in other countries (Galperin & Ruzzier, 2013). A possible explanation is the widespread availability of public access locations in the country (Proenza, 2015), which reduces incentives to adopt residential services.

Table 2. Main Reason for Nonsubscription by Country.

| | COL | ECU | MEX | PER |
|--------------------|--------|--------|--------|--------|
| Cost | 52.6 | 72.0 | 69.2 | 29.8 |
| Interest | 27.2 | 12.2 | 19.5 | 38.1 |
| Skills | 3.74 | 7.7 | 8.8 | 0.5 |
| Availability | 3.94 | 6.3 | n/a | 8.6 |
| Others | 12.4 | 1.6 | 2.42 | 22.8 |
| Total | 100 | 100 | 100 | 100 |
| Valid observations | 50,589 | 76,868 | 70,558 | 34,184 |

Sources: DANE, INEC, INEGI, OSIPTEL.

As expected, barriers for nonsubscription vary significantly across demographic groups. As an example, Figure 3 summarizes the results regarding reasons for nonsubscription by income decile. The results reflect both general regional patterns as well as variations that reflect country-specific market conditions as well as government initiatives. For example, in 2012, Colombia introduced a program to subsidize Internet access to low-income households, modeled after existing programs for other utilities. This explains why affordability barriers are generally lower in Colombia, with cost peaking at 56% in the third income decile and falling consistently thereafter. By contrast, in Ecuador, Mexico, and Peru (where no comparable subsidy programs exist), cost barriers peak at around 70% between the second and the fourth income deciles, dipping below 50% only in the top income quintile.

Results for the multinomial regression model are presented in Table 3. In these models, other demographic characteristics are included alongside household income, which allows for examining their simultaneous effect. The models estimate the probability that nonsubscribers cite one of the response categories as the main barrier for adoption, relative to the base category. Since descriptive results show that affordability is the most important barrier to residential connectivity, the models use cost as the reference category. The coefficients thus estimate how demographic factors affect the odds of citing lack of interest, lack of skills and availability relative to the odds of citing cost as the main barrier for residential subscription.

The results generally corroborate the association posited in H1 between household income and barriers to residential adoption. The magnitude of the effect is large: A 1% increase in household income is associated with an average increase of about 1.4% in the odds of citing interest as the main reason for nonsubscription. The effect is consistent in the four cases, with some variation in strength across countries (stronger in Ecuador, average in Colombia and Mexico, weaker in Peru).

The results also corroborate H2, which predicts a positive association between age and both interest and skill barriers. These effects are remarkably strong, particularly for skills. Each additional year of age increases the odds of citing lack of interest between 0.5% (Mexico) and 1.9% (Ecuador). Similarly, each additional year of age increases the odds of citing skill barriers between 0.5% (Mexico) and 3.1% (Colombia and Peru). Education is also found to affect nonsubscription barriers, as predicted by H4. Not surprisingly, the effect is largest for lack of skills. For example, in Mexico, having a bachelor's degree reduces the odds of citing lack of skills (relative to the reference category of incomplete primary education) by 86%. The effect is smaller in magnitude but similar in direction in the other three countries. Taken together, these results strongly validate previous findings about the need to attend human capital deficits related to ICTs among older adults and those with limited formal education (Barrantes & Cozzubo, 2016).

As mentioned, the extant literature is ambiguous with respect to how Internet adoption barriers vary by gender. The results of this study provide strong support to the hypothesis (H3) that men are more likely to cite lack of interest (as opposed to high costs) as the main reason for nonsubscription. The magnitude of the effect nonetheless varies by country, ranging from 2.3% in Mexico to 11.3% in Colombia. Interestingly, the largest gender effects are associated with human capital barriers, with men between 9% (Mexico) and 25.5% (Colombia) more likely to cite lack of skills as the main barrier for residential adoption (Peru is the exception, with men about 12% less likely to cite skills).

A possible interpretation of the gender findings is that, due to the persistence of traditional family roles in Latin America, women place a higher value on residential access as an educational tool for children and therefore are more likely than men to cite affordability as the main adoption barrier. This is consistent with results for H5, which indicate that the presence of children strongly reduces the odds of citing interest (relative to cost) as the main reason for not subscribing at home (between 46% in Peru and 72% in Mexico). This is a remarkably strong and consistent effect, which suggests the presence of a large unmet demand for more affordable access plans for families with children in school age.

Finally, results from Ecuador and Peru validate H6, which suggests that the limited availability of online content in minority languages reduces demand for connectivity in households where the primary language spoken is not Spanish. The magnitude of the effect is particularly large in Ecuador, where an estimated 2.3 million people (about 15% of the total population) speak an indigenous language (King & Haboud, 2002). The odds of citing lack of interest (as opposed to cost) as the main barrier to residential adoption more than doubles in households where minority languages are spoken. The effects are similarly large for lack of skills. For example in Peru, living in a household where Spanish is not the primary language increases the odds of citing skills as the main adoption deterrent by about 60%.

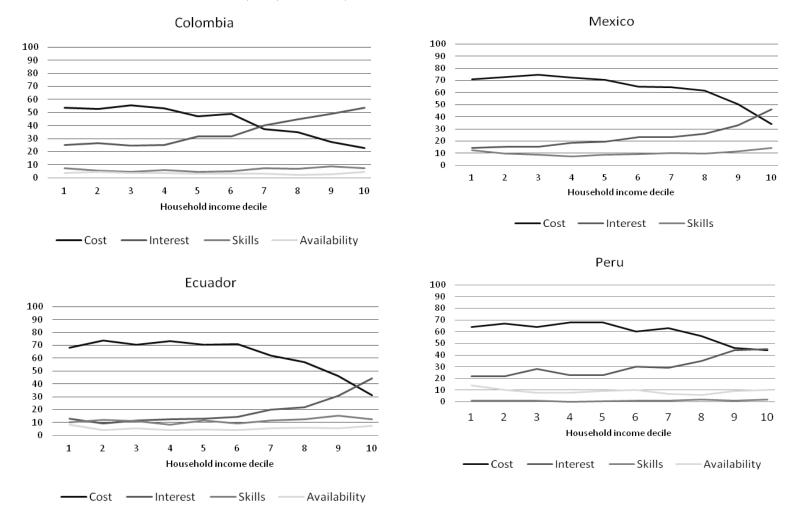


Figure 3. Main reason for nonsubscription by income decile (%). Sources: DANE, INEC, INEGI, OSIPTEL.

Table 3. Probability of Citing Main Reason for Nonsubscription (Odds Ratios), Reference Category = High Cost.

| | INTEREST | | | SKILLS | | | AVAILABILITY | | | | | |
|-------------------------------|----------|--------|--------|--------|--------|--------|--------------|--------|--------|--------|--------|--------|
| | COL | ECU | MEX | PER | COL | ECU | MEX | PER | COL | ECU | MEX | PER |
| Age | 1.013 | 1.019 | 1.005 | 1.010 | 1.031 | 1.020 | 1.005 | 1.031 | 0.996 | 1.002 | n/a | 0.996 |
| Gender (male = 1) | 1.113 | 1.075 | 1.023 | 1.068 | 1.255 | 1.193 | 1.090 | 0.880 | 0.946 | 1.011 | n/a | 1.004 |
| Primary complete | 0.954 | 0.674 | 0.839 | 0.942 | 0.817 | 0.579 | 0.754 | 0.947 | 1.089 | 0.875 | n/a | 1.055 |
| Secondary incomplete | 0.975 | 0.619 | 0.707 | 0.795 | 0.664 | 0.431 | 0.440 | 0.450 | 1.190 | 0.950 | n/a | 0.848 |
| Secondary complete | 1.003 | 0.692 | 0.861 | 0.756 | 0.365 | 0.310 | 0.241 | 0.800 | 1.127 | 1.088 | n/a | 0.817 |
| Bachelor's incomplete | 0.988 | 0.597 | 0.574 | 0.727 | 0.447 | 0.221 | 0.045 | 0.399 | 1.472 | 0.914 | n/a | 0.828 |
| Bachelor's complete | 1.266 | 1.019 | 1.242 | 0.800 | 0.430 | 0.447 | 0.141 | 0.431 | 1.639 | 1.797 | n/a | 0.860 |
| HH income (log) | 1.426 | 1.609 | 1.354 | 1.161 | 1.177 | 1.121 | 0.933 | 1.823 | 1.434 | 1.228 | n/a | 1.068 |
| Location (urban = 1) | 0.832 | 0.686 | 0.876 | 0.741 | 0.588 | 0.475 | 0.543 | 0.280 | 0.095 | 0.161 | n/a | 0.098 |
| Children in household (yes = | | | | | | | | | | | | |
| 1) | 0.373 | 0.367 | 0.280 | 0.537 | 0.177 | 0.298 | 0.236 | 0.221 | 0.936 | 0.804 | n/a | 0.877 |
| Language (not Spanish = 1) | n/a | 2.172 | n/a | 1.278 | n/a | 1.309 | n/a | 1.604 | n/a | 1.931 | n/a | 1.070 |
| Constant | 0.118 | 0.035 | 0.200 | 1.507 | 0.039 | 0.251 | 1.011 | 0.006 | 0.026 | 0.053 | n/a | 0.810 |
| Valid observations | 50,589 | 76,868 | 70,558 | 34,184 | 50,589 | 76,868 | 70,558 | 34,184 | 50,589 | 76,868 | 70,558 | 34,184 |

Note. Additional controls include number of household members, employment, and presence of a PC in household. All estimates are significant at p < .01.

Barriers to Individual Use

Descriptive results regarding barriers to individual use are presented in Table 4. Contrary to the case of nonsubscription, the results for Peru suggest that affordability is not a relevant barrier to individual adoption. This is likely due to the combination of affordable mobile broadband alternatives as well as the availability of public access locations throughout the country (recall that the Mexico questionnaire does not include high cost as a response category for individual nonuse).

Table 4. Main Reason for Nonuse by Country.

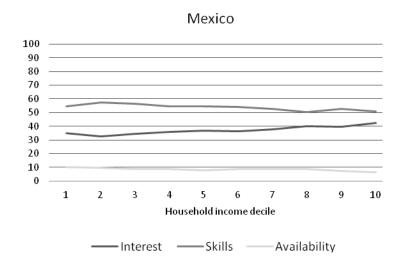
| | MEX | PER |
|--------------------|--------|--------|
| Cost | n/a | 2.5 |
| Interest | 37.8 | 41.1 |
| Skills | 53.4 | 48.8 |
| Availability | 8.3 | 6.5 |
| Others | 0.5 | 1.1 |
| Total | 100 | 100 |
| Valid observations | 64,420 | 23,092 |

Sources: INEGI, OSIPTEL.

Figure 4 disaggregates these results by income decile. In Mexico, lack of skills is consistently cited as the main barrier across income groups, followed by lack of interest. The results indicate only small variations in barriers to adoption by income group, which suggests the presence of other factors, possibly associated with motivation and attitudes as suggested by recent research (e.g., Reisdorf & Groselj, 2015). There are more significant variations in the case of Peru, as lack of interest is increasing with income while lack of skills is moderately decreasing with income, a result in line with findings for nonsubscription.

Results from the multinomial regression model are presented in Tables 5 and 6. Again, the models estimate the probability that nonusers cite one of the response categories as the main barrier to adoption, relative to the base category. In the case of Peru (see Table 5), high cost is used as the reference category, which allows for comparing results with models for nonsubscription. In the case of Mexico (see Table 6), availability is the reference category. Hence, an important limitation is that coefficients cannot be directly compared across countries in models for nonuse.

As predicted by H1, income is positively associated with the odds of citing lack of interest (as opposed to cost) as the main barrier to use. Surprisingly, the magnitude of the effect is similar than for nonsubscription: in Peru, a 1% increase in household income is associated with an increase of about 1.1% in the odds of citing interest as the main reason for nonuse (H1 cannot be tested in Mexico because high cost cannot be used as a base category). The results also corroborate the effect of age on barriers to use (H2). In the case of Peru, the magnitude of the effect is even larger than for nonsubscription, with every year of age increasing the odds of citing lack of interest or skills by about 4%. The effect is quantitatively similar in Mexico, where lack of availability is used as the referenced category.



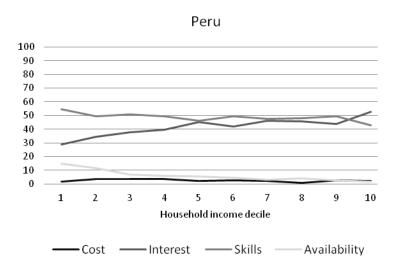


Figure 4. Main reason for nonuse by income decile (%). Sources: INEGI, OSIPTEL.

Variations in barriers to use by educational attainment are also found to be large, as predicted by H4. In both countries, having a bachelor's degree (relative to the reference category of incomplete primary education) reduces the odds of citing lack of skills by about 85%. As for gender variations in reasons for nonuse, the results do not corroborate H3. Contrary to expectations, men in Peru are less likely (by about 23%) to cite interest as the main barrier to use, relative to the reference category of high cost. The effect is similar in Mexico, where men are about 7% less likely to cite interest (relative to the base category of lack of availability).

The findings generally validate H5: As predicted, living with children reduces the odds of citing interest (relative to high cost) by about 5% in Peru. Interestingly, the effect is reversed for skills, with adults living in households with children about 5% more likely to cite lack of skills. This result contradicts the spillover hypothesis whereby children help adults in the household acquire ICT abilities (V. Katz, 2010; Selwyn, 2004). The magnitude of this effect is even greater when availability is used as the base category in the case of Mexico. Overall, these results point to the need for further empirical investigation of how family dynamics affect Internet engagement in Latin America, along the lines of similar studies in developed countries (e.g., Eynon & Helsper, 2014).

Last, there is strong validation for the hypothesis that minority language speakers find online content to be less compelling and more difficult to use (H6). Respondents who report speaking a language other than Spanish at home are more than 3 times more likely to cite interest or skills (as opposed to cost) as the main reasons for not using the Internet. While the data are only available for Peru, it is consistent with results for Ecuador regarding the effect of language on residential subscription. Overall, the evidence indicates that lack of online content in minority languages presents a very significant adoption barrier to indigenous populations.

Table 5. Peru: Probability of Citing Main Reason for Nonuse (Odds Ratios),

Reference Category = High Cost

| INTEREST | SKILLS | AVAILABILITY |
|----------|--|--|
| | | VAVICADILIII |
| 1.037 | 1.042 | 0.993 |
| 0.769 | 0.801 | 1.018 |
| 0.814 | 0.938 | 0.991 |
| 0.911 | 0.841 | 1.169 |
| 0.800 | 0.537 | 0.783 |
| 0.995 | 0.393 | 0.774 |
| 0.502 | 0.188 | 0.550 |
| 1.137 | 1.054 | 0.930 |
| 1.346 | 0.779 | 0.101 |
| | | l |
| 0.95 | 1.052 | 0.877 |
| 3.390 | 3.164 | 4.557 |
| 1.721 | 4.319 | 12.152 |
| 23,092 | 23,092 | 23,092 |
| | 0.769 0.814 0.911 0.800 0.995 0.502 1.137 1.346 0.95 3.390 1.721 | 0.769 0.801 0.814 0.938 0.911 0.841 0.800 0.537 0.995 0.393 0.502 0.188 1.137 1.054 1.346 0.779 0.95 1.052 3.390 3.164 1.721 4.319 |

Note. Additional controls include number of household members and employment. All estimates are significant at p < .01.

Table 6. Mexico: Probability of Citing Main Reason for Nonuse (Odds Ratios), Reference Category = Availability.

| () | | · · · · · · · · · · · · · · · · · · · |
|------------------------------|----------|---------------------------------------|
| | INTEREST | SKILLS |
| Age | 1.052 | 1.063 |
| Gender (male $= 1$) | 0.927 | 0.856 |
| Primary complete | 1.163 | 1.112 |
| Secondary incomplete | 0.739 | 0.491 |
| Secondary complete | 0.699 | 0.275 |
| Bachelor's incomplete | 0.820 | 0.163 |
| Bachelor's complete | 0.471 | 0.129 |
| Household income (log) | 0.997 | 0.986 |
| Location ($urban = 1$) | 0.833 | 0.92 |
| Children in household (yes = | | |
| 1) | 1.060 | 1.284 |
| Constant | 0.898 | 1.093 |
| Valid observations | 64,420 | 64,420 |
| | | 1 |

Note. Additional controls include number of household members and employment. All estimates are significant at p < .01.

Discussion and Policy Implications

It is generally acknowledged in the literature that the drivers of digital exclusion depend on various socioeconomic factors. However, how each of these factors affects the different barriers to adoption is less well understood, particularly in developing country contexts where general adoption levels are well below those found in developed countries. In broad terms, this study corroborates the need to study digital exclusion in different country contexts, and, perhaps more importantly, across socioeconomic groups.

In contrast to developed countries, high costs and limited service availability continue to be key barriers to residential subscription and, to a lesser extent, individual access in Latin America. The urban-rural gap in service coverage remains significant and is an important determinant of observed differences in residential adoption. Further, affordability emerges as the main deterrent to adoption for all but those at the very top of the income distribution. Taken together, these results illustrate the continued need for policies that promote lower access prices (including subsidies for low-income families as in the case of Colombia) as well as Internet infrastructure expansion into the rural areas in the region.

However, supply-side factors offer only a partial explanation. The findings indicate that human capital barriers related to ICT skills as well as relevance barriers related to content availability and awareness are also important determinants of digital exclusion. Older adults are a case in point. Lack of interest and skills are strongly associated with age as the main barrier to adoption, both in terms of

residential subscription and individual use. This suggests that lowering prices and improving accessibility will have a modest impact on adoption among the elderly, and will perhaps be less cost effective than training and awareness programs specifically designed for this population.

The results also shed light onto gender differences in barriers to adoption, but results are somewhat surprising. Several studies have argued that ICT-skills training programs targeted at women are critical for closing the digital gender divide in the developing world (e.g., Broadband Commission Working Group on Broadband and Gender, 2013). However, the evidence for Latin America suggests that enhancing human capital maybe even more critical for men, who are more likely than women to cite skills barriers to home broadband adoption over cost concerns. This is potentially associated with gender sorting into different jobs, as women outnumber men in service occupations that require at least basic ICT skills (Gasparini & Marchionni, 2015). The regression models control for being employed but not for type of employment, which opens question for future research about interactions between job categories and gender gaps in Internet engagement.

The findings also highlight the importance of understanding how family dynamics affect adoption incentives. This is particularly true for residential subscription, since Internet access represents a household, rather than an individual, asset. As shown, affordability is significantly more relevant as an adoption barrier (relative to both interest and skills) when children are present in the household. In other words, many families in Latin America are aware of the value that home access has for their children, but nonetheless find services to be unaffordable. This suggests the existence of an unmet demand for low-cost access alternatives for families with children as well as an opportunity for governments to develop subsidy programs for residential connectivity tied to ICT-in-classrooms initiatives. Uruguay provides an interesting reference point, as state-owned operator Antel has aggressively marketed entry-level Internet services to low-income households in combination with Plan Ceibal, a large-scale educational program that distributes laptops to students in public schools across the country (Rivoir, 2009).

At the same time, the evidence, while not conclusive, indicates that children may not be transferring ICT skills to adults within the household, as suggested by several studies (e.g., V. Katz, 2010). By contrast, there appears to be a substitution effect, whereby the presence of children discourages adults from acquiring Internet skills. This alternative hypothesis has been explored by some authors (Correa, Straubhaar, Chen, & Spence, 2015) and deserves more scholarly attention in future studies. At the very least, the results suggest that bottom-up skills transfer may not take place unless other motivational factors are present.

Finally, the results indicate the need to promote online content and services in indigenous languages as part of digital inclusion policies. As shown, indigenous language speakers are significantly less interested in using the Internet, as well as less motivated to acquire the necessary ICT skills. This is true even after controlling for income and other demographic factors, which is critical because of the enduring association between indigenous groups and rural poverty in the region. Governments have an important role to play to address this gap, given their role in the provision of online services associated with education, health, and other public services. Further, many countries in Latin America have a long-standing tradition of support for linguistic diversity in media content (Lopez, 2009). The lessons learned

from these initiatives represent a natural springboard for designing policy instruments that promote a more linguistically diverse and inclusive Internet in the region.

Conclusion

Digital inequality remains a vexing challenge for Latin America, one that both reflects and perpetuates the socioeconomic disparities that have characterized the region for generations. In broad terms, the findings in this study suggest that the diffusion of the Internet is unlikely to resemble that of other ICT innovations, such as the telephone and broadcasting. As coverage increased and prices dropped, these technologies became part of daily life for most Latin Americans. However, the Internet is, at its most basic, a general-purpose technology that allows information sharing and dissemination. Adoption is therefore contingent on the acquisition of new skills and the availability of relevant content and applications that make the underlying technology valuable. As such, the drivers of Internet adoption are far more complex.

While cost and availability remain critical barriers, the results point to a combination of demographic and human capital factors that constrain Internet uptake in the region. However, much remains to be understood about the drivers of digital exclusion across socioeconomic groups, let alone countries with different levels of development and policy environments. This study has uncovered many of these variations, taking advantage of large-scale household surveys in four Latin American countries. But more in-depth studies are clearly needed, both quantitative and qualitative, to advance our understanding of digital inequalities in less developed countries.

References

Agresti, A. (2002). Categorical data analysis. Newark, NJ: Wiley.

- Barrantes, R., & Cozzubo, A. (2016, June 22). Age for learning, age for teaching: The role of intergenerational, intra-household learning in Internet use by older adults in Latin America. Paper presented at the CPRLATAM conference, Mexico. Retrieved from https://ssrn.com/abstract=2877539
- Berglind, O. (2016). The effect of zero-rating on mobile broadband demand: An empirical approach and potential implications. *International Journal of Communication*, *10*, 2442–2459.
- Broadband Commission Working Group on Broadband and Gender. (2013). *Doubling digital opportunities:*Enhancing the inclusion of women and girls in the information society. Paris, France: UNESCO.

 Retrieved from http://www.broadbandcommission.org/documents/working-groups/bb-doubling-digital-2013.pdf
- Büchi, M., Just, N., & Latzer, M. (2016). Modeling the second-level digital divide: A five-country study of social differences in Internet use. *New Media & Society 18*(11), 2703–2722.

- Correa, T. (2014). Bottom-up technology transmission within families: Exploring how youths influence their parents' digital media use with dyadic data. *Journal of Communication*, 64(1), 103–124.
- Correa, T., Straubhaar, J., Chen, W., & Spence, J. (2015). Brokering new technologies: The role of children in their parents' usage of the Internet. *New Media & Society*, *17*(4), 483–500.
- Dutton, W., & Blank, G. (2013). *Cultures of the Internet: The Internet in Britain* (Oxford Internet Survey 2013 Report). Oxford, UK: Oxford Internet Institute, University of Oxford.
- Eynon, R., & Helsper, E. (2015). Family dynamics and Internet use in Britain: What role do children play in adults' engagement with the Internet? *Information, Communication & Society, 18*(2), 156–171.
- Galperin, H., & Ruzzier, C. (2013). Price elasticity of demand for broadband: Evidence from Latin America and the Caribbean. *Telecommunications Policy*, *37*, 429–438.
- Gamboa, L., & Gutierrez, L. (2008). *An approximation to the digital divide among low income people in Colombia, Mexico and Peru: Two composite indexes* (Working papers, Universidad del Rosario, No. 39). Retrieved from https://ssrn.com/abstract=1536529
- Gasparini, L., & Marchionni, M. (2015). *Bridging gender gaps? The rise and deceleration of female labor force participation in Latin America*. Ottawa, Canada: IDRC.
- Goldfarb, A., & Prince, J. (2008). Internet adoption and usage patterns are different: Implications for the digital divide. *Information Economics and Policy*, *20*(1), 2–15.
- Gray, T., Gainous, J., & Wagner, K. (2017). Gender and the digital divide in Latin America. *Social Science Quarterly*, *98*, 326–340.
- Grazzi, M., & Vergara, S. (2014). Internet in Latin America: Who uses it? *Economics of Innovation and New Technology*, 23(4), 327–352.
- Hargittai, E. (2010). Digital na(t)ives? Variation in Internet skills and uses among members of the "net generation." *Sociological Inquiry*, 80(1), 92–113.
- Hargittai, E., & Hsieh, Y. (2013). Digital inequalities. In W. Dutton (Ed.), *The Oxford handbook of Internet studies* (pp. 129–150). Oxford, UK: Oxford University Press.
- Helsper, E., & Reisdorf, B. (2013). A quantitative examination of explanations for reasons for Internet nonuse. *Cyberpsychology, Behavior, and Social Networking, 16*(2), 94–99.

- Helsper, E., & Reisdorf, B. (2016). The emergence of a "digital underclass" in Great Britain and Sweden: Changing reasons for digital exclusion. *New Media & Society*, 1–18. Retrieved from http://journals.sagepub.com/doi/abs/10.1177/1461444816634676
- Hilbert, M. (2011). Digital gender divide or technologically empowered women in developing countries? A typical case of lies, damned lies, and statistics. *Women's Studies International Forum, 34*(6), 479–489.
- International Telecommunications Union. (2015). *Measuring the Information Society 2015*. Geneva, Switzerland: Author.
- Katz, J., & Aspden, P. (1997). Motivations for and barriers to Internet usage: Results of a national public opinion survey. *Internet Research*, 7(3), 170–188.
- Katz, V. (2010). How children of immigrants use media to connect their families to the community. *Journal of Children and Media*, *4*(3), 299–315.
- King, K., & Haboud, M. (2002). Language planning and policy in Ecuador. *Current Issues in Language Planning*, *3*(4), 359–424.
- Kline, R. (2004). *Beyond significance testing: Reforming data analysis methods in behavioral research.*Washington, DC: American Psychological Association.
- LaRose, R., DeMaagd, K., Chew, H., Tsai, S., Steinfield, C., Wildman, S., & Bauer, J. (2012). Measuring sustainable broadband adoption: An innovative approach to understanding broadband adoption and use. *International Journal of Communication*, 6, 2576–2600.
- Livingstone, S., & Helsper, E. (2007). Gradations in digital inclusion: Children, young people and the digital divide. *New Media & Society, 9*(4), 671–696.
- Lopez, L. (2009). Reaching the unreached: Indigenous intercultural bilingual education in Latin America (Background paper prepared for the Education for All Global Monitoring Report 2010). Paris, France: UNESCO.
- National Telecommunications and Information Administration. (1995). *Falling through the net: A survey of the "have nots" in rural and urban America*. Washington, DC: U.S. Department of Commerce.
- Norris, P. (2001). *Digital divide: Civic engagement, information poverty, and the Internet worldwide.*Cambridge, UK: Cambridge University Press.
- Ono, H., & Zavodny, M. (2008). Immigrants, English ability, and information technology use. *Social Forces*, 86(4), 1455–1479.

- Pearce, K., & Rice, R. (2014). The language divide—The persistence of English proficiency as a gateway to the Internet: The cases of Armenia, Azerbaijan, and Georgia. *International Journal of Communication*, 8, 2834–2859.
- Proenza, F. (Ed.). (2015). *Public access ICT across cultures: Diversifying participation in the network society.* Cambridge, MA: MIT Press.
- Rivoir, A. (2009). Innovación para la inclusión digital. El Plan Ceibal en Uruguay [Innovation for digital inclusion: The Ceibal plan in Uruguay]. *Social Mediations*, *4*, 299–328.
- Robinson, L. (2009). A taste for the necessary. Information, Communication & Society, 12(4), 488-507.
- Selwyn, N. (2004). Exploring the role of children in adults' adoption and use of computers. *Information Technology & People*, *17*(1), 53–70.
- van Deursen, A., & Helsper, E. (2015). A nuanced understanding of Internet use and non-use amongst older adults. *European Journal of Communication*, *30*(2), 171–187.
- van Deursen, A., & van Dijk, J. (2014). The digital divide shifts to differences in usage. *New Media & Society, 16*(3), 507–526.
- van Dijk, J. (2005). *The deepening divide: Inequality in the information society.* London, UK: SAGE Publications.
- van Dijk, J. (2013). A theory of the digital divide. In M. Ragnedda & G. Muschert (Eds.), *The digital divide: The Internet and social inequality in international perspective* (pp. 29–51). London, UK:

 Routledge.
- Vicente, M., & Lopez, A. (2006). Patterns of ICT diffusion across the European Union. *Economic Letters*, 93(1), 45–51.
- Warschauer, M. (2003). *Technology and social inclusion: Rethinking the digital divide*. Cambridge, MA: MIT Press.
- Wasserman, I., & Richmond-Abbott, M. (2005). Gender and the Internet: Causes of variation in access, level, and scope of use. *Social Science Quarterly*, 8(6), 252–270.
- Wyatt, S. (2008, March 28). Challenging the digital imperative. Inaugural lecture presented upon the acceptance of the Royal Netherlands Academy of Arts and Sciences chair in Digital Cultures in Development, Maastricht University. Retrieved from http://www.virtualknowledgestudio.nl/staff/sally-wyatt/inaugural-lecture-28032008.pdf

Zickuhr, K. (2013). *Who's not online and why.* Washington, DC: Pew Research Center. Retrieved from http://www.pewinternet.org/~/media//Files/Reports/2013/PIP_Offline%20adults_092513_PDF.pdf